

# AltRider Universal Joint Guard for Yamaha Super Tenere XT1200Z

# INSTALLATION INSTRUCTIONS


The most up to date instructions can be downloaded from the product page at altrider.com, under the instructions tab.

Dear Rider,

Thank you for choosing Altrider! Whether a seasoned world adventurer or a first time ADV-Newbie, we welcome you to the Altrider experience. You can install your new product with the utmost confidence. Altrider designs, tests, and manufactures all of its products here in the United States. We are proud to do what we do, and honored to present to you the product of our labors.

=njoy it, show it off, and most of all, RID= IT!

venture on, Jeremy Lebreton





AltRider Universal Joint Guard for Yamaha Super Tenere XT1200Z

Package Contents:

- guard
- instructions
- hardware kit

## **AltRider LLC**

Global

4000 Aurora Ave N Ste 100 Seattle, WA 98103 USA

phone: 206-922-3618 email: info@altrider.com

web: www.altrider.com

Europe

mailing:

Oude Middenweg 231-M 2491 AG DEN HAAG

Netherlands

email: info@altrider.eu web: www.altrider.eu

Rev 4
MADE IN THE USA









### Kit:


- 1 paper instructions
- (2) Universal Joint Guard



## Tools necessary:

- 1 hardware tray
- (2) 14mm wrench
- 3 Allen tool set
- 4) t50 torx tool
- (1) .5 ml of thread locker






(1) Remove these (2) OEM fasteners.



Using a 14mm wrench and t50 torx tool, remove the nut on the back of this fastener. Leave the OEM fastener in place, just pull the nut off of the back.



Install the AltRider Universal Joint Guard. After applying thread locker to the last couple of threads on the (2) OEM fasteners, use a 4mm allen tool to tighten these down. Make sure the tab on the top is lined up with the OEM bolt.



After applying a drop of thread locker to the inside of the OEM nut, use the 14mm wrench and t50 torx tool to tighten it down.

## **CONGRATULATIONS!**

You've completed your installation. If at any point you have questions about your installation or have any feed back for us, we'd love to hear it. A downloadable version of these instructions can be found at our web site. www.AltRider.com

After 5 hours or 100 miles of riding, check your newly installed equipment to ensure all hardware is secure.

**Global Office:** 

email: info@AltRider.com

phone: +1 206-922-3618

address: 4000 Aurora Ave N

**Ste 100** 

Seattle, WA 98103

#### TERMS OF USE, WARRANTY AND LIABILITY WAIVER

AltRider LLC, a Washington company, having its principal place of business in Seattle, WA ("AltRider") offers its motorcycle accessories (the "Product") with the terms, conditions and notices as follows:

#### Terms of Use

This Product is offered to you conditioned upon your acceptance without modification of the terms, conditions, and notices contained herein. Installation and/or use of this product implies acceptance of all such terms, conditions, and notices. If you do not agree to these terms, do not buy the Product. If you have already bought the Product and do not agree to these terms, return this Product promptly including the packaging and all written materials, to AltRider.

#### Limitation of Liability and Warranty Disclaimer

You may return your merchandise for a full refund or exchange, less any original or return shipping fees under these conditions:

- 1. Only if the merchandise is in 100% factory condition. Original manufacturer's packaging and same condition as sold original boxes, packaging material, instructions, documentation, parts, and attached tags.
- 2. Only unused, unscratched, uninstalled, undamaged merchandise will be accepted. Do not install equipment until you are sure you want to keep it. Package items carefully in protective materials before returning them. Never ship an item in its original manufacturers packaging it will arrive damaged. Please use a postal box or other adequate packaging to ensure your return or exchange is not damaged on the way back to AlfRider.com.

To read more about our exchanges and returns policy, on the web, navigate to http://www.altrider.com/info/exchangesAndReturns

Excepting the warranties stated in the preceding paragraph, AltRider hereby disclaims all other warranties and conditions with regard to the Product including all implied warranties and conditions of merchantability and fitness for a particular purpose. There are no warranties which extend beyond the description on the face hereof. AltRider does not warrant against damages or defects arising out of use or installation of the Product. Installation instructions are provided for your convenience. AltRider is not responsible for any damages arising out of the installation, improper or otherwise, of the Product. No warranty of any kind, expressed or implied, is made regarding the safety of this Product.

To the extent allowed by law, AltRider shall not be held liable for any direct, indirect, punitive, incidental, special or consequential damages arising out of, or connected with, the use or misuse of this Product. Buyer assumes all risks and liability arising from use of this Product.

#### Entire Agreement

This document states the entire obligation of AltRider with respect to the Product. If any part of this agreement is determined to be void, invalid, unenforceable or illegal, including, but not limited to the warranty disclaimers and liability limitations set forth above, then the remainder of the agreement shall remain in full force and effect.

#### **Applicable Law**

This agreement is governed by the laws of Washington, USA. You hereby consent to the exclusive jurisdiction and venue of the courts of Washington, USA, in all disputes arising out of or relating to the use of this product.

## **Europe Office:**

email: info@AltRider.eu

address: Oude Middenweg 231-M

**2491 AG DEN HAAG** 

**Netherlands** 



